

Flowers Estate 20mph Zone Proposal Feedback

Monday, December 06, 2021

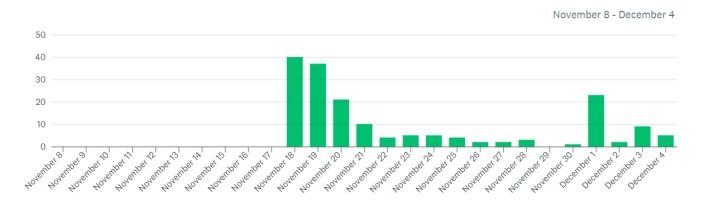
173

Total Responses

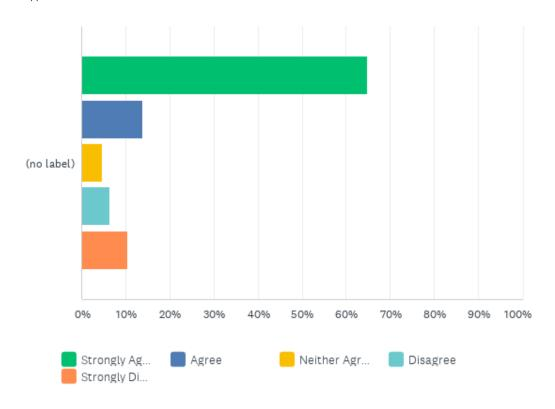
Survey Launched 18th November 2021

Complete Responses: 173

Responses volume



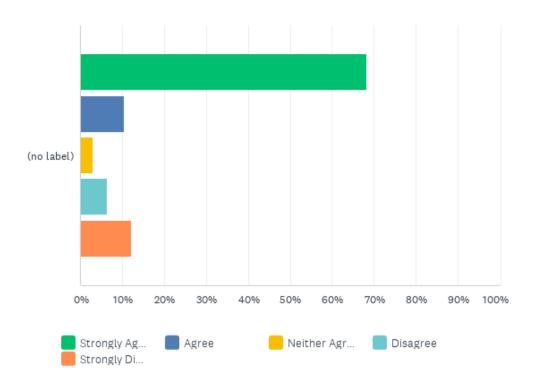
Q1: Do you agree or disagree with the following statement: The introduction of a 20mph zone in the Flowers Estate will make the streets safer for everyone?



Q1: Do you agree or disagree with the following statement: The introduction of a 20mph zone in the Flowers Estate will make the streets safer for everyone?

	STRONGLY AGREE	AGREE	NEITHER AGREE OR DISAGREE	DISAGREE	STRONGLY DISAGREE	TOTAL	WEIGHTED AVERAGE
(no label)	64.74% 112	13.87% 24	4.62% 8	6.36% 11	10.40% 18	173	1.84

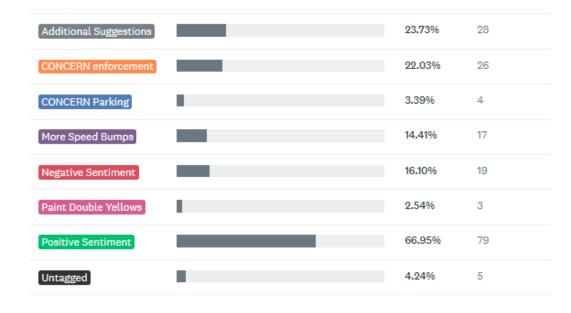
Q2: Do you agree or disagree with the following statement: I support the introduction of a 20mph zone in the Flowers Estate?



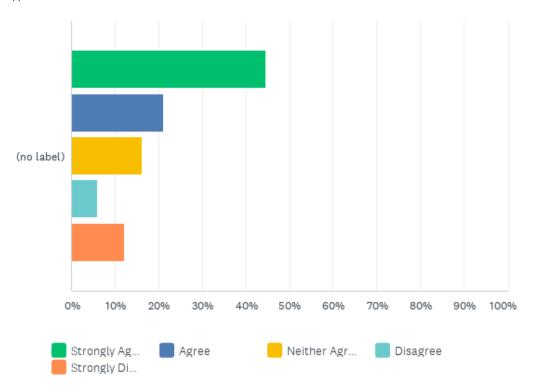
Q2: Do you agree or disagree with the following statement: I support the introduction of a 20mph zone in the Flowers Estate?

	STRONGLY AGREE	AGREE	NEITHER AGREE OR DISAGREE	DISAGREE	STRONGLY DISAGREE	TOTAL	WEIGHTED AVERAGE
(no label)	68.21% 118	10.40% 18	2.89% 5	6.36% 11	12.14% 21	173	1.84

Q3: Do you have any comments to make about the proposed introduction of the 20mph zone in the Flowers Estate?



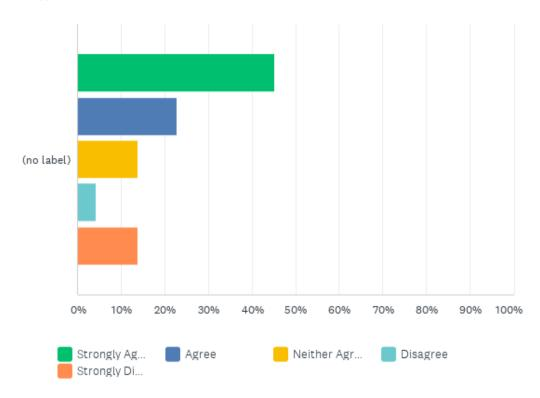
Q4: Do you agree or disagree with the following statement: The introduction of raised tables on Lobelia Road will make the streets safer for everyone?



Q4: Do you agree or disagree with the following statement: The introduction of raised tables on Lobelia Road will make the streets safer for everyone?

	STRONGLY AGREE	AGREE	NEITHER AGREE OR DISAGREE	DISAGREE	STRONGLY DISAGREE	TOTAL	WEIGHTED AVERAGE
(no label)	44.58% 74	21.08% 35	16.27% 27	6.02% 10	12.05% 20	166	2.20

Q5: Do you agree or disagree with the following statement: I support the introduction of raised tables on Lobelia Road.



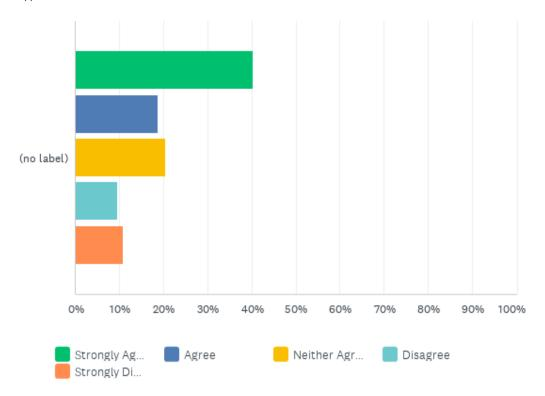
Q5: Do you agree or disagree with the following statement: I support the introduction of raised tables on Lobelia Road.

	STRONGLY AGREE	AGREE	NEITHER AGREE OR DISAGREE	DISAGREE	STRONGLY DISAGREE	TOTAL	WEIGHTED AVERAGE
(no label)	45.18% 75	22.89% 38	13.86% 23	4.22% 7	13.86% 23	166	2.19

Q6: Do you have any comments to make about the proposed introduction of raised tables on Lobelia Road?

CONCERN Disabled Disco	4.41%	3
CONCERN impact on adj r	1.47%	1
CONCERN impact on buse s	1.47%	1
Create Permit Parking	7.35%	5
Full Road Width Bumps	7.35%	5
Needed on more roads	20.59%	14
Negative Sentiment	16.18%	11
Other Suggestions	5.88%	4

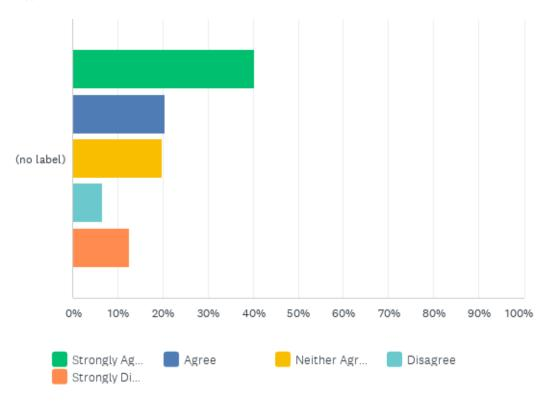
Q7: Do you agree or disagree with the following statement: The introduction of Give Way Priority arrangement on Lobelia Road will make the streets safer for everyone?



Q7: Do you agree or disagree with the following statement: The introduction of Give Way Priority arrangement on Lobelia Road will make the streets safer for everyone?

	STRONGLY AGREE	AGREE	NEITHER AGREE OR DISAGREE	DISAGREE	STRONGLY DISAGREE	TOTAL	WEIGHTED AVERAGE
(no label)	40.36% 67	18.67% 31	20.48% 34	9.64% 16	10.84% 18	166	2.32

Q8: Do you agree or disagree with the following statement: I support the introduction of Give Way Priority arrangement on Lobelia Road.



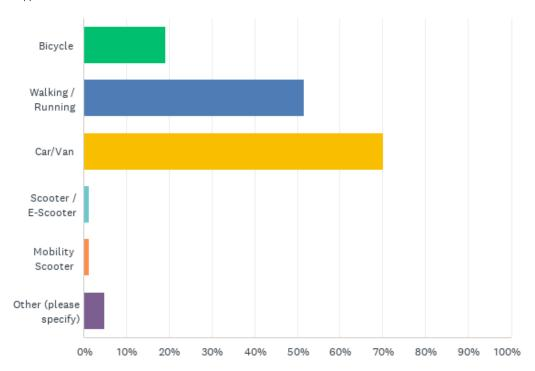
Q8: Do you agree or disagree with the following statement: I support the introduction of Give Way Priority arrangement on Lobelia Road.

	STRONGLY AGREE	AGREE	NEITHER AGREE OR DISAGREE	DISAGREE	STRONGLY DISAGREE	TOTAL	WEIGHTED AVERAGE
(no label)	40.36% 67	20.48% 34	19.88% 33	6.63% 11	12.65% 21	166	2.31

Q9: Do you have any comments to make about the proposed introduction of Give Way Priority on Lobelia Road?

CONCERN Enforcement		1.49%	1
Need Double Yellows		10.45%	7
Needed on more roads		7.46%	5
Needs permit parking		2.99%	2
Negative Sentiment		26.87%	18
Other Suggestions		16.42%	11
Positive Sentiment		46.27%	31
Restrict parking times	_	14.93%	10
Untagged	_	14.93%	10

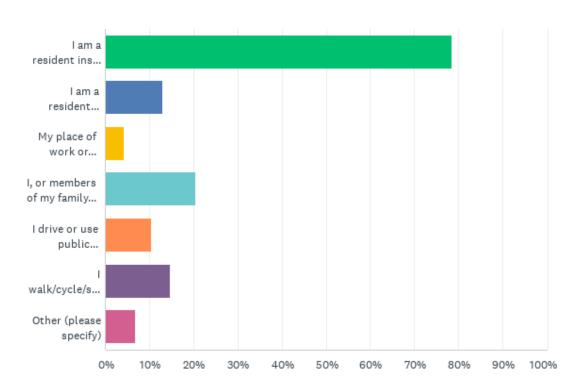
Q11: Which method do you use most often when travelling around the Flowers Estate?



Q11: Which method do you use most often when travelling around the Flowers Estate?

ANSWER CHOICES	RESPONSES	
Bicycle	19.25%	31
Walking / Running	51.55%	83
Car/Van	70.19%	113
Scooter / E-Scooter	1.24%	2
Mobility Scooter	1.24%	2
Other (please specify)	4.97%	8
Total Respondents: 161		

Q12: Why do you travel through the Flowers Estate?



Q12: Why do you travel through the Flowers Estate?

ANSWER CHOICES	RESPON	ISES
I am a resident inside the proposed 20mph zone	78.40%	127
I am a resident outside the proposed 20mph zone but live in the local area	12.96%	21
My place of work or business is inside the proposed 20mph zone	4.32%	7
I, or members of my family, access the schools (Cantell/Bassett Green Primary)	20.37%	33
I drive or use public transport on my way through to another destination	10.49%	17
I walk/cycle/scoot through on my way to another destination	14.81%	24
Other (please specify)	6.79%	11
Total Respondents: 162		